

CREATING POWER SOLUTIONS.

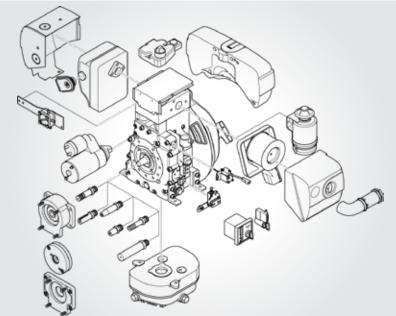






1B30, 1B40, 1B50 Silent

Depending on the engine type the already low noise level can be significantly reduced further, by 2 to 4 decibel [A], by an optional silent noise package, decreased power, and speed. This is possible thanks to optimisations in the area of intake and exhaust components.



Flexibility through additional equipment

The Hatz B-series can be fully customised to the needs of the customer with an almost endless list of accessory parts. Among other things, there are six different output shafts for each type, an electric start with 12 or 24 V as well as various options for fuel tanks and filters, to name but the most important ones.

Hatz B-series: Flexible solution for all areas

The Hatz B-series scores high marks in mobile and stationary operations with compact installation dimensions and for all applications with a power requirement up to 8 kilowatts due to its low weight. With its robustness and longevity, the series sets standards in the market. Regardless of whether on vibration plates or in the inhospitable environment of the Antarctic, the Hatz B-series has been tried and tested a hundred thousand times in harsh surroundings.

Environmental aspects

At Hatz protection of the environment is regarded as a key component of the company objectives. For example, the B-series engines have been exclusively produced and marketed for many years in accordance to the specification of the EPA Tier 4 exhaust directive, even in countries where no limits are imposed on exhaust emission. That is why the engines will fulfill the requirements of EU Stage V as well.

One power train - many variants

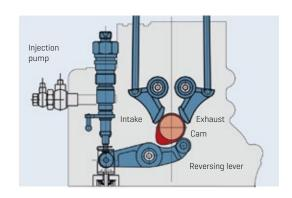
Thanks to the intelligent design of the engines, it is possible to offer various displacements based on the same power train. For the customer, this provides many options for making the best possible use of the existing space on a machine. Additionally this saves both time and money for the development and construction of entire machinery series.

Optional silent noise package

Depending on the engine type the current low noise level can be significantly reduced further, by up to 4 decibels [A], by a noise package. This is possible thanks to optimisations in the area of intake and exhaust components.

SCS (Single Cam System)

One of the numerous innovations of the B-series is the single cam system, where the injection pump and the two valves are operated by just one cam and rocker arm. This design detail, for which Hatz has applied for a patent, substantially determines the very short overall length of the engine. In addition, the camshaft is driven via a gear wheel which is, at the same time, a component and drive of the oil pump.



Award

The Hatz B-series has been honored with the EUROMOT innovation prize for optimum carburation and emission quality.

ulae area (Evhauet cartificata)	1820	1820	18/10		1850	
			IFN Rating	ICFN Rating	F/IFN/ICFN Rat	ng

Sales area (Exhaust certificate)		1B20	1B30	1B40	1850
USA (EPA/CARB constant speed)	[rpm]	2250-3000	1800, 2500-3600	2250-3300	2600-3600
USA (EPA 2-Speed)	[rpm]	2250-3600	2500-3600	2250-3600	2500-3000
USA (EPA variable speed)	[rpm]	2600-3000	2500-3000	_	2500-3600
All others (Non-EPA)	[rpm]	1500-3600	1500-3600	1500-3600	1500-3600

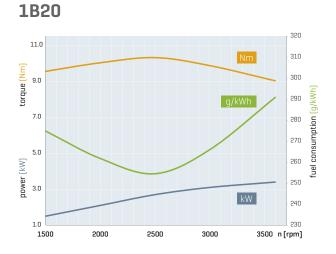
Technical data, performance table

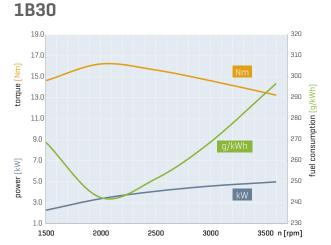
Ted	chnical data		1B20	1830	1B40	1B50	
	Туре		Air cooled 4-stroke diesel engine				
	Cylinder		1				
	Injection system	Direct injection					
	Position of crank shaft		horizontal	horizontal	horizontal	horizontal	
	Exhaust aftertreatment only US EPA Tier 4 final		_	DOC	DOC	DOC	
	Bore x stroke [mm / i		69 x 65 / 2.72 x 2.56	80 x 69 / 3.15 x 2.72	88 x 76 / 3.46 x 2.99	93 x 76 / 3.66 x 2.99	
<u> </u>	Displacement [I / cu	in]	0.243 / 0.015	0.347 / 0.021	0.462 / 0.028	0.517 / 0.032	
- III	Mean piston speed @	3000 rpm [m/s / ft/min]	6.5 / 1279.53	6.9 / 1358.27	7.6 / 1496.06	7.6 / 1496.06	
	Compression ratio		22:1	21.5:1	20.5:1	20.5:1	
	Lubrication oil consumption, related to full load		max. 1% of fuel consumption				
	Lubrication oil capacity	max. [I / US qts]	0.9 / 0.951	1.1 / 1.162	1.5 / 1.528	1.5 / 1.528	
		min. [I / US qts]	0.4 / 0.423	0.6 / 0.634	0.7 / 0.739	0.7 / 0.739	
		Lowest idle speed [rpm]		approx. 1000		approx. 800	
	Speed control -	Static speed droop @ 3000 rpm		-			
	Combustion air requi approx. [kg/h / cfm]	ired @ 3000 rpm	0.42 / 0.21	0.63 / 0.31	0.83 / 0.41	0.94 / 0.46	
	Cooling air required (approx. [kg/h / cfm]	@ 3000 rpm	5.1 / 2.5	7.2 / 3.5	8.8 / 4.3	9.2 / 4.5	
	Starter [V]		12 (1.0 kW / 1.341 hp) 24 (1.6 kW / 2.146 hp)			-	
100	Alternator charging o	current @ 3000 / 1500 rpm [A]	14/7(14V) 7/4(28V)				
-	Battery capacity min	. / max. [Ah]	36/55(12V) 24/44(24V)				
s	Engine with recoil start [kg / lb]		28.0 / 61.73	35.0 / 77.16	48.0 / 105.82	51.2 / 112.88	
	Engine with electric start 12 V or 24 V [kg / lb]		32.8 / 72.31	39.8 / 87.74	53.3 / 117.51	56.5 / 124.56	
Dimensions	L x W x H [mm / in]		304 x 361 x 401 / 11.9 x 14.2 x 15.8	331 x 370 x 430 / 13.0 x 14.6 x 16.9	348.5 x 392 x 480 / 13.7 x 15.4 x 18.9	347 x 392 x 480 / 13.7 x 15.4 x 18.9	

Engine output max. [kW / hp] ²	[rpm]	1B20	1B30	1B40	1B50
Vehicle output acc. to	3600	3.5 / 4.7	5.4 / 7.3	7.5 / 10.2	8.5 / 11.6
DIN ISO 1585.	3000	3.1 / 4.2	5.0 / 6.8	7.1 / 9.7	8.0 / 10.9
_	2600	2.8 / 3.8	4.6 / 6.3	6.6 / 9.0	7.4 / 10.1
_	2300	2.5 / 3.4	4.1 / 5.6	6.0 / 8.2	6.6 / 9.0
_	2000	2.2 / 3.0	3.6 / 4.9	5.2 / 7.2	5.7 / 7.8
_	1800	1.9 / 2.6	3.3 / 4.5	4.6 / 6.3	5.1 / 6.9
_	1500	1.6 / 2.2	2.6 / 3.5	3.8 / 5.2	4.2 / 5.7
SO net brake fuel stop	3600	3.4 / 4.6	5.0 / 6.8	7.3 / 9.9	7.9 / 10.7
oower (IFN) for strong ntermittent load	3000	3.1 / 4.2	4.6 / 6.3	6.8 / 9.2	7.6 / 10.3
acc. to ISO 3046-1.	2600	2.8 / 3.8	4.2 / 5.7	6.3 / 8.6	6.9 / 9.4
EPA 2-Speed	2300	2.5 / 3.4	3.9 / 5.3	5.7 / 7.8	6.2 / 8.4
_	2000	2.1 / 2.9	3.4 / 4.6	4.9 / 6.7	5.3 / 7.2
_	1800	1.9 / 2.6	3.0 / 4.1	4.4 / 6.0	4.7 / 6.4
_	1500	1.5 / 2.0	2.3 / 3.1	3.5 / 4.8	3.9 / 5.3
SO-standard power (ICXN)	3600	3.1 / 4.2	4.5 / 6.1	6.5 / 8.8	7.1 / 9.7
10% overload permissible)	3000	2.8 / 3.8	4.2 / 5.7	6.1 / 8.8	6.8 / 9.2
EPA variable speed; EPA constant speed	2600	2.5 / 3.4	3.8 / 5.2	5.6 / 7.6	6.2 / 8.4
SO-standard fuel stop power	2300	2.2 / 3.0	3.5 / 4.8	5.1 / 6.9	5.5 / 7.5
no overload permissible) acc. to ISO 3046-1.	2000	1.9 / 2.6	3.1 / 4.2	4.4 / 6.0	4.8 / 6.5
For constant speed and constant load (ICFN).	1800	1.7 / 2.3	2.7 / 3.7	3.9 / 5.3	4.2 / 5.7
ionatant iodu (ioi itj. –	1500	1.4 / 1.9	2.1 / 2.9	3.2 / 4.4	3.5 / 4.8

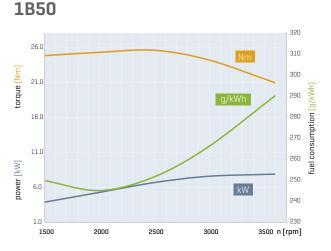
 $^{^1}$ For other rpm there is a linear reduction in the air requirement. 2 Performance data for EPA Tier 4 final and CARB on request.

Power output, torque und fuel consumption







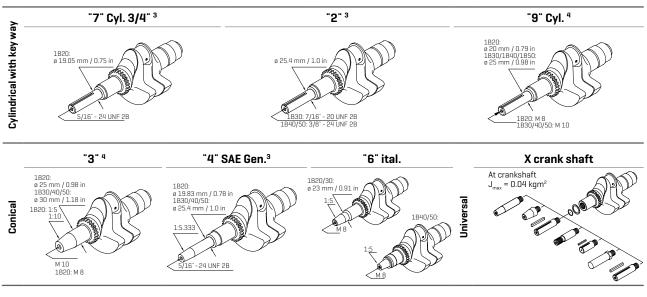


Performance data

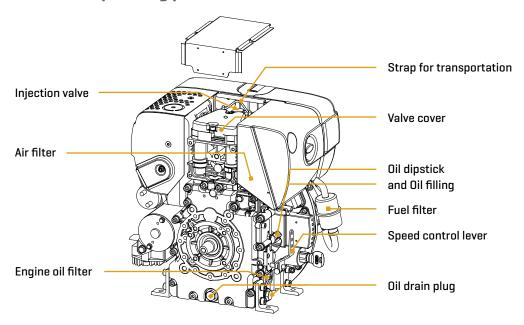
Performance data refer to Standard Reference Conditions of ISO 3046-1 [IFN]: +25 °C [77 °F], 100 kPa, relative humidity 30 %. During running-in period the output increases by approx. 5 % which is taken into consideration at delivery. Power reduction acc. to ISO 3046-1. Standard values: Above 100 m ALT approx. 1 % per 100 m. Above 25 °C [77 °F] approx. 4 % per 10 °C [50 °F]. The power taken from charging alternator also has to be added to the demand of power.

Shaft forms

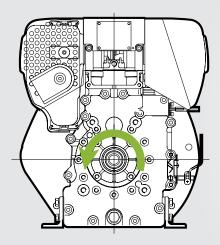
Selection of available shaft forms




Maintenance and operating points



Power-take-off points



Power-take-off shaft, governor side, with max. engine speed, sense of rotation anti-clockwise.



A permanent magnet alternator from 2 to 7 kW can be mounted on the flywheel side.

Permissible load on power-take-off points

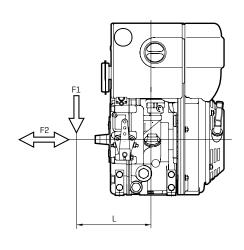


max. permissible radial force

F1 =
$$\frac{60\,000}{L\,[mm] - 70}$$

max. permissible axial force

F2 = 800 N



1B40 / 1B50

max. permissible radial force

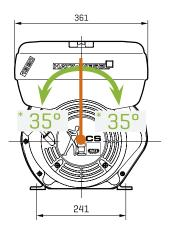
F1 =
$$\frac{62\ 600}{L\ [mm] - 84}$$

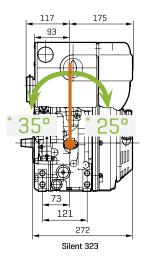
max. permissible axial force

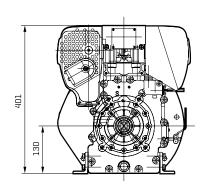
F2 = 1200 N

Dimensions [mm]

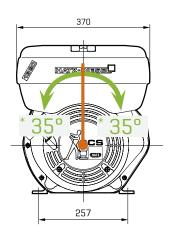
1B20

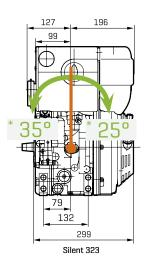


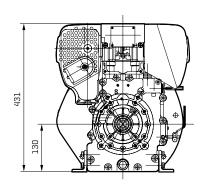




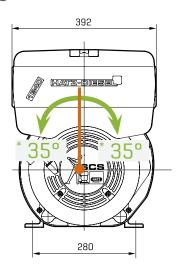
1B30

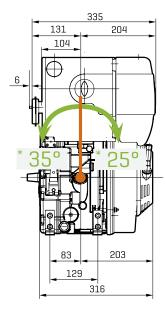


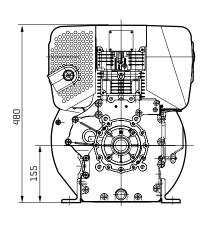




1B40 1B50







Spread at outlines ± 3 mm due to tolerance. Drawings with detail and connection measures as PDF resp. DXF are shown under www.hatz-diesel.com.

^{*} max. permanent tilting

Motorenfabrik Hatz GmbH & Co. KG Ernst-Hatz-Str. 16 94099 Ruhstorf a. d. Rott Germany Phone +49 8531 319-0 marketing@hatz-diesel.de www.hatz-diesel.com



70252829 EN 04.18 Printed in Germany We reserve the right to make all changes that serve technical development.